



THE WORLD OF LUXURY LIVING



Since the establishment in 1994, we have set standards, from which we still do not deviate. These are high aesthetic values, modern design and uncompromising quality. The skillful hands of our craftsmen shape the material and turn the ideas into reality. Cooperation with renowned European and domestic designers, the selection of quality materials and the passion that we bring into each product has contributed to Atlas having its place in the furniture world. From a small handcraft workshop with only three workers, Atlas has grown into a modern company with 160 workers thanks to big effort, hard-work and commitment. The demands of the contemporary market pose new challenges before us and we are ready to respond to them.

Our products are characterized by the use of cuttingedge materials and modern technologies, as well as perfect comfort, all for the sake of satisfaction of our customers. Hand-painted, high-quality Italian leather, best fabrics and feathers, modern motorized relaxing mechanisms, high-elastic foam, quality wooden construction made of beech massive, are carefully packed into a product that ranks with the products of the world's most famous furniture brands.




HANDMADE

Each product has been carefully shaped with the skillful hands of our craftsmen. They turn ideas into reality and pay attention on every detail, because the details make a difference. Atlas has built its reputation on getting the details right, from durable wooden frames to doublestitched seams through using handcrafted methods, as well as the innovative ones.

MODULAR DESIGN

For years in-house design team together with Italian and French outsourced experts, have been creating innovative and beautiful furniture. Dedication and loyalty that our designers put into every product has resulted in development of new category - modular sofas that reflect luxury through quality, comfort and elegance. Unlike traditional, modular sofas have been designed in order to provide a great space for customization and flexibility. This type of sofa offers an endless number of configurations, so it can be combined into formal setting, cozy corner sofa and even bed.



QUALITY SUPPORT

Atlas has built a reputation by making supportive, comfortable and durable sofas thanks to strong wooden frames, best motorized relax and sofa bed mechanisms, and high quality memory foam and feather overlay available for some models.

CONSTRUCTION

High quality wooden construction made of solid beech wood provides reliable support and maintain the same look over the years. Together with improved seating system this long lasting construction provides outstanding comfort for which the sofas are famous for.

In special segment of sofa beds the supportive system uses the best mechanisms developed in-house and transformable beds of respected Italian producers with mattresses from 12 to 18 cm thick made from high-elastic or memory foam. The important fact is that the sleeping function of these pieces of furniture does not influence their use during the day.

LUXURY MATERIALS

Atlas offers a choice of the finest Italian leathers and premium fabrics

Leather is a fine material that provides the products distinguished by tactile pleasure, exclusive comfort and constant temperature due to its basic nature. The highest quality leathers are sourced exclusively from leading Italian tanneries known for their traditions. They make collections of more than 12 leathers in over 70 different colors, which are continuously renewed and updated.

COMFORT

Selected sofa designs feature the finest feather overlay and high resilience memory foam which offers an exceptional level of comfort and support. The feather overlay is designed so that furniture shows a casual appearance and gives sensation of sinking into the sofa. The memory foam is used to keep its shape and provide soft but firm support.

The beautiful collection of more than 50 fabrics in over 500 different colors, which are continuously renewed and updated, is available for each Atlas sofa, bed, and even chair. Every fabric design has been carefully selected and sourced from well-known European factories, where they are rigorously tested. Some belong to special collection of flame retardant fabrics, but there is a number of those that are licensed as water repellent, easy cleanable and pet friendly.




CONTENT

SOFAS	8
ADELLE	10
ASPEN	16
ASTA	22
BEATRICE	28
BLUES	34
CAPRI	40
CHELSEA	46
CITY	54
CLASSIC	60
CLASSIC LUX	66
CLASSIC M	72
СОМВО	78
DANUBE	84
EPIC	90
FENIX	96
GRAM	102
GROUND	108
IMPRESSIVE	116
INFINITY	124
INFINITY R	132
JULIET	138
KENT	144
LAGOM	150
LANDSCAPE	156
LIWA	164
LONDON	170
MADRID	176
MAGNUM	182
METROPOLIS	188
MODENA	194
MORFEO	200
ONIX	206
OXFORD	212
PANAMA	218
PROCIDA	224
RAVENA	230
SAMOA	236
SENA	242
SORRENTO	248
SUNSET	254
TAORMINA	260
TOLEDO	266
VARANO	272
VICTORIA	278

SOFA BEDS	288
ADRIA	290
BARCELONA	296
GAMMA	302
MARKO	308
MATRIX	314
OPIUM	320
PANAMA	326
PARMA	332
SLEEPOVER	338
TANGO MOBILE	344
BEDS	350
BELLA	352
BIJOU	354
CLAUDIA	356
CLIO	358
ELEONORA	360
KOENA	362
LAGOM	364
MATEO	366
MORFEO	368
SANDRA	370
WALLPANEL	372
VVALLPANEL	372
ARMCHAIRS AND OTTOMANS	380
ARMCHAIRS AND OTTOMANS AGORA	380 382
AGORA	382
AGORA ALICE	382 383
AGORA ALICE AURORA	382 383 384
AGORA ALICE AURORA BEATRICE	382 383 384 385
AGORA ALICE AURORA BEATRICE CALLA	382 383 384 385 386
AGORA ALICE AURORA BEATRICE CALLA CHELSEA	382 383 384 385 386 387
AGORA ALICE AURORA BEATRICE CALLA CHELSEA CITY	382 383 384 385 386 386 387 388
AGORA ALICE AURORA BEATRICE CALLA CHELSEA CITY CORNER	382 383 384 385 386 387 388 389
AGORA ALICE AURORA BEATRICE CALLA CHELSEA CITY CORNER DEAN	382 383 384 385 386 387 388 389 390
AGORA ALICE AURORA BEATRICE CALLA CHELSEA CITY CORNER DEAN GALAXY	382 383 384 385 386 387 388 389 390 390 391
AGORA ALICE AURORA BEATRICE CALLA CHELSEA CITY CORNER DEAN GALAXY GEA	382 383 384 385 386 387 388 389 390 390 391 392
AGORA ALICE AURORA BEATRICE CALLA CHELSEA CITY CORNER DEAN GALAXY GEA HUG	382 383 384 385 386 387 388 389 390 390 391 392 393
AGORA ALICE AURORA BEATRICE CALLA CHELSEA CITY CORNER DEAN GALAXY GEA HUG JERRY	382 383 384 385 386 387 388 389 390 391 392 393 394
AGORA ALICE AURORA BEATRICE CALLA CHELSEA CITY CORNER DEAN GALAXY GEA HUG JERRY JERRY LUX	382 383 384 385 386 387 388 389 390 391 392 393 394 395
AGORA ALICE AURORA BEATRICE CALLA CHELSEA CITY CORNER DEAN GALAXY GEA HUG JERRY JERRY LUX MADALENA	382 383 384 385 386 387 388 389 390 391 392 393 394 395 396
AGORA ALICE AURORA BEATRICE CALLA CHELSEA CITY CORNER DEAN GALAXY GEA HUG JERRY JERRY JERRY LUX MADALENA METROPOLIS	382 383 384 385 386 387 388 389 390 391 392 393 394 395 396 397
AGORA ALICE AURORA BEATRICE CALLA CHELSEA CITY CORNER DEAN GALAXY GEA HUG JERRY JERRY JERRY LUX MADALENA METROPOLIS NEO	382 383 384 385 386 387 388 389 390 391 392 393 394 395 396 397 398
AGORA ALICE AURORA BEATRICE CALLA CHELSEA CITY CORNER DEAN GALAXY GEA HUG JERRY JERRY JERRY LUX MADALENA METROPOLIS NEO NOA	382 383 384 385 386 387 388 389 390 391 392 393 394 395 396 397 398 399
AGORA ALICE AURORA BEATRICE CALLA CHELSEA CITY CORNER DEAN GALAXY GEA HUG JERRY JERRY JERRY JERRY JERRY JERRY NEO NOA RONDO	382 383 384 385 386 387 388 389 390 391 392 393 394 395 396 397 398 399 400

CHESTER	403
CLASSIC LUX	404
CUBO	405
ELEGANT	405
JERRY	407
KOENA	408
METROPOLIS	409
RONDO	410
SAHARA	411
SIDEBOARDS	412
OMNIA LUX	4]4
OMNIA LUX N-45	415
OMNIA LUX D	416
OMNIA LUX NK-120	417
OMNIA LUX NK-180	418
OMNIA LUX TK-180	419
OMNIA LUX VK-120	420
OMNIA LUX VK-120	421
DINING PROGRAM	422
ASTON	424
CONE	425
ETERNA	426
OM 250	427
OM 260	428
OPERA	429
SPIDER	430
TETRIS	431
ARMONIA	433
СОМО	434
IBICA	435
LOLA	436
SONATA	437
COFFEE TABLES	438
BEE	440
CT-10	440
CT-12	442
CT-14	443
CT-15	444
CT-16	445
CT-18	446
CT-19	447
INFINITY K	448
LAGOM	449
LANDSCAPE	450



SOFAS

With selective range of **styles**, **fabrics**, and stunning patterns with a touch of extravagance, It's an amenity match for your home style that shows your commitment to luxurious living.





ADELLE

An extremely **chic sofa** of small dimensions and very comfortable seat cushions. Ideal for furnishing of your living space, as well as for the perfect look of your office. Filling **high-quality feathers** contributes to the particularity and comfort of this model. It is intended for those who care equally for aesthetics and **comfort**. Due to its rounded lines and **puffy seat cushions** it can be made exclusively in fabric.

FRAME	Solid beech wood reinforced
SUPPORT	Crossed elastic webbing (7 cr
SEATING	HR foam 35/36, memory foam
BACKREST	HR foam 35/36, memory foam
FEET	Metal feet varnished in RAL c





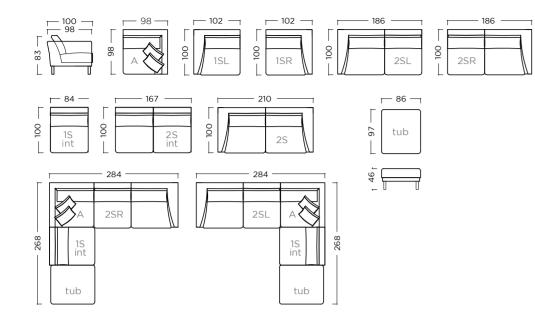
with wooden panel elements

m)

m, natural feathers with silicone balls

m filling, natural feathers with silicone balls

color, Options - INOX









SOFAS | **15**





An extremely **chic sofa** of small dimensions and very comfortable seat cushions. Ideal for furnishing of your living space, as well as for the perfect look of your office. Filling **high-quality feathers** contributes to the particularity and comfort of this model. It is intended for those who care equally for aesthetics and **comfort**. Due to its rounded lines and **puffy seat cushions** it can be made exclusively in fabric.



FRAME	Load-bearing elements made
SUPPORT	Crossed elastic bands 7 cm w
SEATING	Highly elastic polyurethane H
BACKREST	Highly elastic polyurethane N
FEET	Wooden frame-stain, polyure RAL chart





de of solid beech reinforced with panel panels

wide

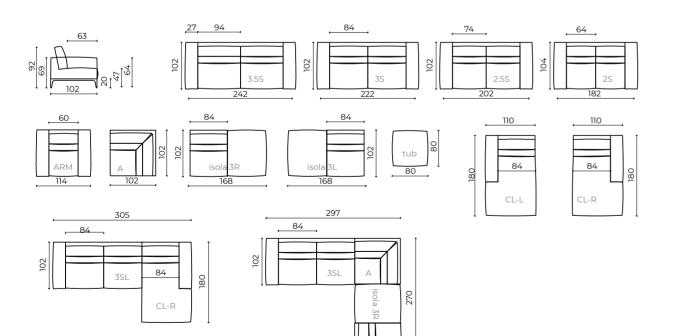
HR foam 35/36 memory, silicone balls in a coflin cover


N foam 25/38 and memory, silicone balls

ethane varnish, cover polyurethane paint according to













SOFAS | **21**





Movable **headrests** and dominant design offer an **experience** of deep relaxation

FRAME	Solid beech wood reinforced
SUPPORT	Crossed elastic webbing (7 cr
SEATING	HR foam 35/36 in a coflin cove
BACKREST	Foam L 25/15 in a coflin cover
FEET	Steel painted according to RA
OPTIONS	Headrests with mechanism ir inox









with wooden panel elements

m)

/er

AL, at the customer's request stainless steel – inox

in several positions, decorative insert for the armrest -









SOFAS | **27**



BEATRICE

The **rounded shape** of the sofa, that follows the **body line**, provides very pleasant **rest**

FRAME	Solid beech wood reinforced wit
SUPPORT	Crossed elastic webbing (7 cm)
SEATING	HR foam 35/36 in a coflin cover
BACKREST	HR foam 35/36 in a coflin cover
FEET	Wooden feet - stained, varnished



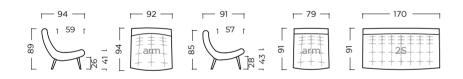




I with wooden panel elements

shed with PU lacquer or in RAL color







SOFAS | 33



BLUES

Thanks to comfortable **seat cushions** filled with feather and movable **backrests**, the model Blues is a beautiful **comfort zone** for home living

FRAME	Solid beech wood reinforced
SUPPORT	Crossed elastic webbing (7 cr
SEATING	HR foam 35/36, memory foam
BACKREST	Foam HR 35/36, foam L 25/15 i
FEET	Metal feet varnished in RAL c
OPTIONS	Upholstered wooden frame





with wooden panel elements

m)

m, feathers with silicone balls

in a coflin cover

color







CAPRI

Unusual model that offers **perfect comfort**, minimal design and **endless possibilities** of combining elements

FRAME	Solid beech wood reinforced
SUPPORT	Crossed elastic webbing (7 cn
SEATING	HR foam 35/36, memory foam
BACKREST	Foam L 25/15 and HR foam 35
FEET	Plastic feet 25mm
OPTIONS	Movable cushions of backrest







with wooden panel elements

m)

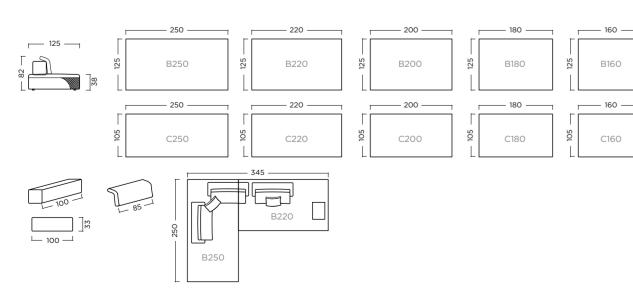
m, feathers with silicone balls in a coflin cover

5/36, memory foam, feathers with silicone balls


st and armrests











Sofas | **45**



CHELSEA

Unusual model that offers **perfect comfort**, minimal design and **endless possibilities** of combining elements

FRAME	Solid beech wood reinforced
SUPPORT	Crossed elastic webbing (7 cn
SEATING	Highly elastic polyurethane H cover
BACKREST	Feathers with silicone
FEET	Wooden frame and feet – sta







with wooden panel elements

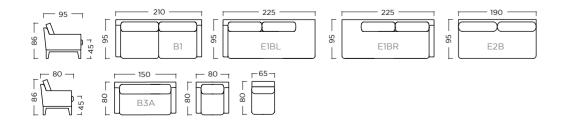
m)

HR foam 35/36 feathers with silicone balls in a coflin

ained, varnished in PU lacquer or in RAL color















CITY

Avant-garde **appearance** did not violate the **comfort** and technical characteristics of this model



FRAME	Solid beech wood reinforc
SUPPORT	Crossed elastic webbing (7
SEATING	Highly elastic polyurethan
BACKREST	Highly elastic polyurethan
FEET	Plastic 20 mm or INOX or s







ced with wooden panel elements

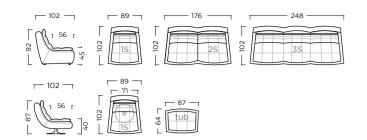
(7 cm)

ne HR foam 35/30 in a coflin cover

ne HR foam 35/36 in a coflin cover

swivel foot on the armchair











SOFAS | 59



CLASSIC

A blend of **timeless design** and great comfort

FRAME	Solid beech wood reinforced
SUPPORT	Wave springs
SEATING	Highly elastic polyurethane H
BACKREST	N foam 25/38, Highly elastic p
FEET	Wooden frame-stain, polyure RAL chart
OPTIONS	Mechanism





with wooden panel elements

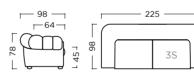
HR foam 35/36 in a coflin cover

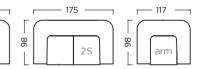
polyurethane HR foam 25/38

ethane varnish, cover polyurethane paint according to











CLASSIC LUX

A blend of **classical** and modern for true hedonists



FRAME	Solid beech wood reinforced
SUPPORT	Wave springs
SEATING	Highly elastic polyurethane H
BACKREST	Highly elastic polyurethane N
FEET	Wooden frame-stain, polyure RAL chart
OPTIONS	Mechanism







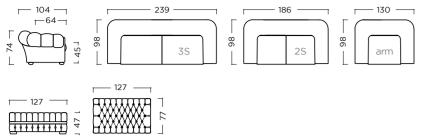
with wooden panel elements

HR foam 35/36, feathers with silicone balls


N foam 25/38

ethane varnish, cover polyurethane paint according to











CLASSIC M

A touch of **romance** introduced into the classics



FRAME	Solid beech wood reinforced
SUPPORT	Wave springs
SEATING	Highly elastic polyurethane H
BACKREST	Highly elastic polyurethane N
FEET	Wooden frame-stain, polyure RAL chart
OPTIONS	Mechanism









with wooden panel elements

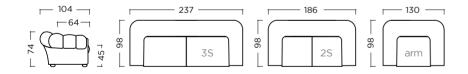
HR foam 35/36, feathers with silicone balls

N foam 25/38

ethane varnish, cover polyurethane paint according to













The number and **mobility** of Combo elements provide a variety of **combinations**



FRAME	Solid beech wood reinforced
SUPPORT	Wave springs
SEATING	HR foam 35/36 in a cofline co
BACKREST	HR foam 35/36 in a cofline co
FEET	Plastic feet 50mm
OPTIONS	Removable covers





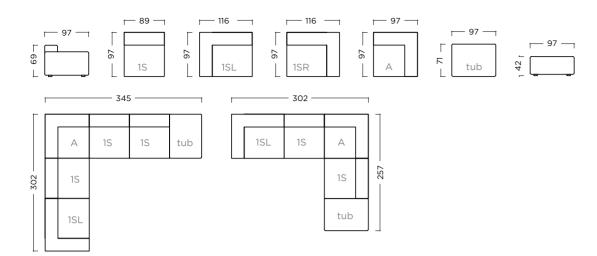


with wooden panel elements

over

over











DANUBE



FRAME	Solid beech wood reinforced
SUPPORT	Crossed elastic webbing (7 cm
SEATING	Combination of highly elastic confluent cover
BACKREST	Combination of highly elastic confluent cover
FEET	Wooden frame and feet – stain wood effect







with wooden panel elements

m)

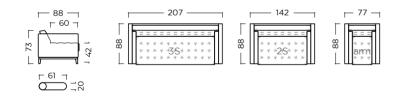
polyurethane HR foam 35/36 and L foam 25/15 in a

polyurethane HR foam 35/36 and L foam 25/15 in a

ined, varnished in PU lacquer or in RAL color and burnt











EPIC

FRAME	Solid beech wood reinforced
SUPPORT	Crossed elastic webbing (7 cm
SEATING	HR foam 35/36, memory foam
BACKREST	HR foam 35/36, memory foam
FEET	Metal feet varnished in RAL co





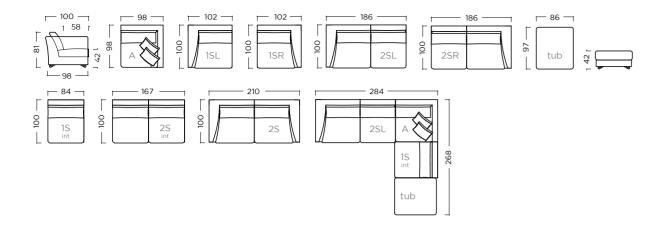
with wooden panel elements

m)

m filling, silicone balls

m filling, natural feathers with silicone balls

color









SOFAS | **95**







FRAME	Solid beech wood reinforced
SUPPORT	Crossed elastic webbing (7 cr
SEATING	HR foam 35/36 in a cofline co
BACKREST	Foam L 25/15 and foam N 25/3
FEET	Steel painted according to RA
OPTIONS	Mechanism for correcting the









with wooden panel elements

m)

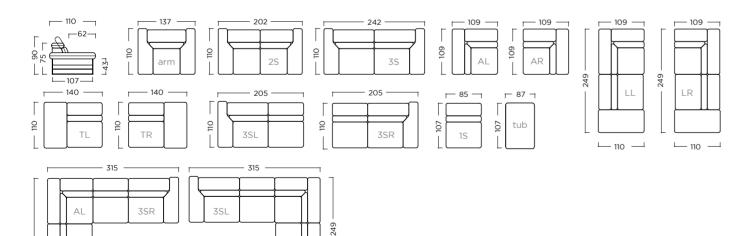
over

/38 in a cofline cover

AL, at the customer's request inox

ne headrest









GRAM



FRAME	Solid beech wood reinforced
SUPPORT	Crossed elastic webbing (7cm
SEATING	HR foam 35/36 with feathers a
BACKREST	HR foam 35/36 with silicone b
FEET	Wooden feet – stained, varnis
OPTIONS	Sofa bed mechanism







with wooden panel elements

m)/ Sofa bed mechanism

and slilicone balls

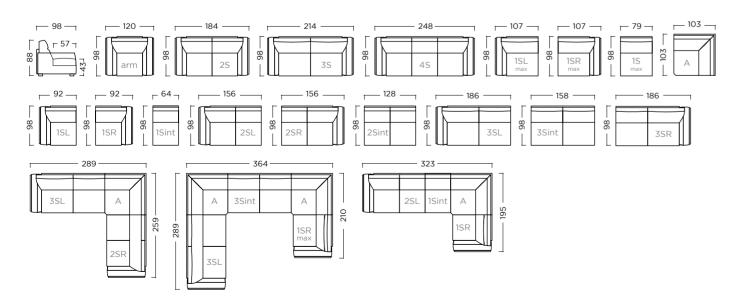
balls

shed with PU lacquer or in RAL color











SOFAS | **107**



GROUND



FRAME	Solid beech wood reinforced
SUPPORT	Crossed elastic webbing (7 cn
SEATING	HR foam 35/36, feathers with s
BACKREST	Silicon balls
FEET	Wooden feet – stained, varnis








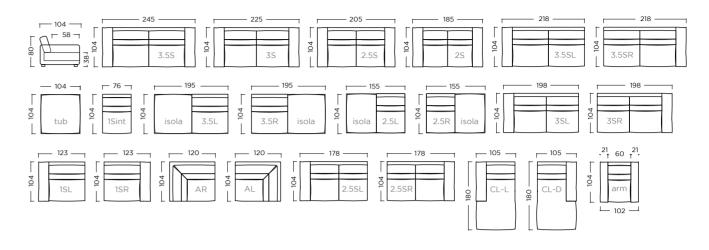
with wooden panel elements

m)

n silicone

ished with PU lacquer or in RAL color










SOFAS | **113**







SOFAS | **115**



IMPRESSIVE

FRAME	Solid beech wood reinforce
SUPPORT	Crossed elastic webbing (7
SEATING	HR foam 35/36, feathers wi
BACKREST	Foam L 25/15
FEET	Wooden feet – stained, var
OPTIONS	Headrest adjustment mec







ced with wooden panel elements

(7 cm)

vith silicone balls

arnished with PU lacquer or in RAL color

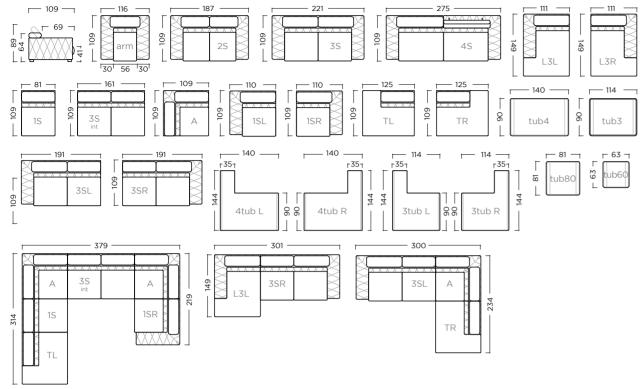
chanism in 7 positions









SOFAS | **121**









INFINITY



FRAME	Solid beech wood reinforced v
SUPPORT	Crossed elastic webbing (7 cn
SEATING	HR foam 35/36, feathers with s
BACKREST	Foam L 25/15 and silicone ball
FEET	Metal-inox feet







with wooden panel elements

m)

n silicone balls


Ills in a cofline cover



SOFAS | **129**









130 | SOFAS



INFINITY R



FRAME	Solid beech wood reinforced
SUPPORT	Crossed elastic webbing (7 cm
SEATING	HR foam 35/36 and HR 35/36, 1
BACKREST	Foam L 25/15 and silicone ball
FEET	Metal-inox feet
OPTIONS	Sofa bed mechanism







with wooden panel elements

m)

, feathers with silicone

Ills in a cofline cover











SOFAS | 137



JULIET



FRAME	Solid beech wood reinforced
SUPPORT	Crossed elastic webbing (7 cn
SEATING	HR foam 35/36 in a cofline cov
BACKREST	Highly elastic polyurethane L
FEET	Wooden frame and feet – stain wood effect







with wooden panel elements

m)

over

L foam 25/15 in a conflin cover

ned, varnished in PU lacquer or in RAL color and burnt













142 | SOFAS



KENT

A formal and **precise model** that fits perfectly into any **contemporary** or classic space

FRAME	Solid beech wood reinforced
SUPPORT	Crossed elastic webbing (7 cr
SEATING	Highly elastic polyurethane H
BACKREST	Silicone in coflin cover
FEET	Wooden frame - stain, polyur to RAL card and burnt wood







146 | SOFAS

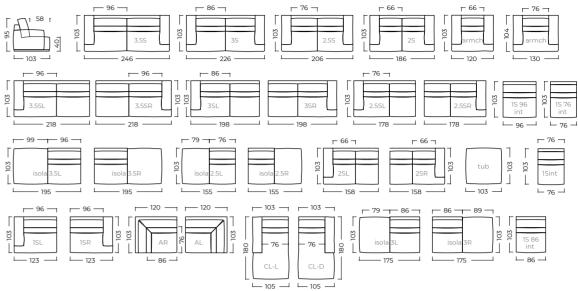
with wooden panel elements

:m)

HR foam 35/36 and natural feathers with silicone balls

urethane varnish, cover polyurethane paint according d effect







LAGOM

Lagom. Swedish for neither too much nor too little, created for life's everyday moments. It looks after all the details of its guests in a warm, generous way. It's a thing of serenity, perfect for a time out of the chaos. From the sofa and the armchair, to the ottoman and the ottoman bed, your entire household and living space will be transformed into one calm, refined and welcoming home.



FRAME	Solid beech wood reinforced wit
SUPPORT	Straight wave springs
SEATING	Highly elastic polyurethane H memory in a coflin cover
BACKREST	Highly elastic polyurethane H coflin cover
FEET	Wooden frame-stain, polyure RAL chart







*i*th wooden panel elements

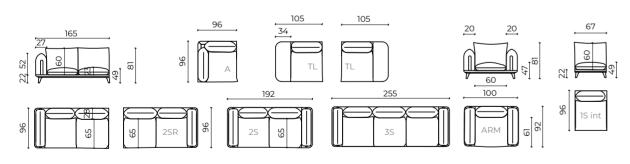
HR foam 35/36 and memory foam, silicon balls and

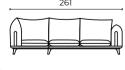
HR foam 35/36, L foam 25/15 memory, silicone balls in a

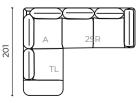
ethane varnish, cover polyurethane paint according to

















LANDSCAPE

Flat, reduced lines make this model the right choice for **aesthetic lovers**

156 | SOFAS

FRAME	Metal frame/Solid beech woo
SUPPORT	Crossed elastic webbing (7 cn
SEATING	HR foam 35/36, feathers with
BACKREST	Feathers with silicone
FEET	Metal feet varnished in RAL co
OPTIONS	Table top varnished MDF or o







od

m)

n silicon balls

color, and raw iron effect

oiled solid oak wood





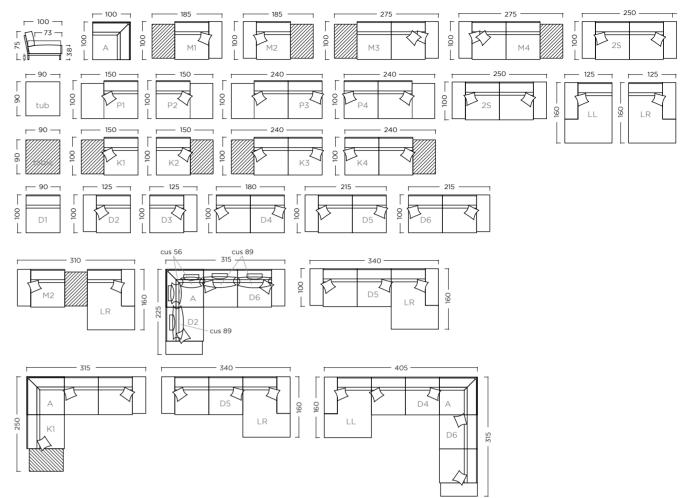


160 | SOFAS













LIWA

Your home is always your refuge after a long and busy day, so treat yourself with the **comfort** that you and your home deserve. A look that radiates **heat** and gives a **warm** feeling to your home is one of Liwa's many perks. **Contentment** is inevitable with this amount of coziness. Make your home a **pleasant place** to be in.

FRAME	Solid beech wood reinforced wit
SUPPORT	Straight wave springs
SEATING	Highly elastic polyurethane H
BACKREST	Highly elastic polyurethane H ry, silicone balls in a coflin cov
FEET	Wooden feet – stained, varnis









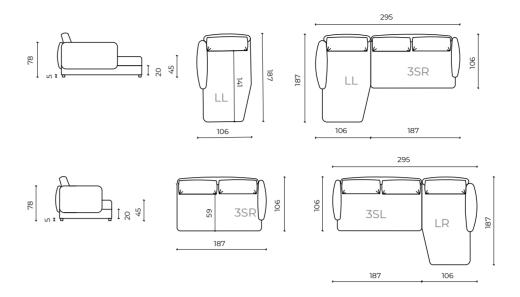
ith wooden panel elements

HR foam 35/36 in a coflin cover

HR foam 35/36 in a coflin cover, Back cushions - memover

shed with PU lacquer or in RAL color









LONDON

Fashion and opulence, London sofa will provide your life a new dimension. With its delight design, comfortable seat and modern look, you are looking at the ticket to a life of luxury. Light up the room with exotic materials and enjoy life on London at the highest level of comfort.



FRAME	Solid beech wood reinforced wit
SUPPORT	Crossed elastic bands 7 cm wi
SEATING	Highly elastic polyurethane HI
BACKREST	Highly elastic polyurethane fo
FEET	Wood-stain, polyurethane vari according to RAL chart







ith wooden panel elements

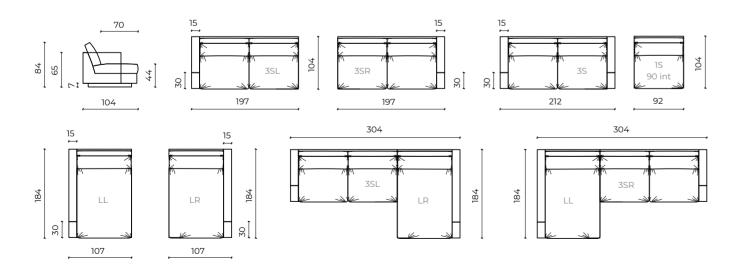
vide

HR foam 35/36 memory, silicone balls in a coflin cover

foam L 25/15 memory, silicone balls in a coflin cover

arnish, cover polyurethane paint











Fashion and opulence, London sofa will provide your life a new dimension. With its delight design, comfortable seat and modern look, you are looking at the ticket to a life of luxury. Light up the room with exotic materials and enjoy life on London at the highest level of comfort.

FRAME	Solid beech wood reinforced
SUPPORT	Crossed elastic webbing (7 cn
SEATING	Highly elastic polyurethane H
BACKREST	Highly elastic polyurethane L
FEET	Metal - color according to RAL







with wooden panel elements

m)

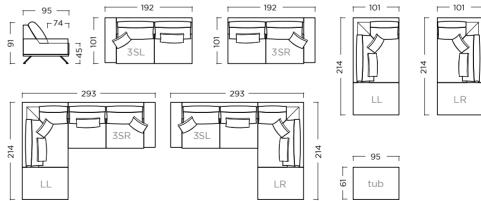
HR foam 35/36 in a cofline cover

L foam 25/15, silicone ball filling

AL chart







180 | SOFAS



MAGNUM

A model of a **simple form**, enriched by precious details. The **modern style** is completed with the integration of an **exclusive foam** that provides very **comfortable seating**



FRAME	Solid beech wood reinforced
SUPPORT	Crossed elastic webbing (7 cn
SEATING	HR foam 35/36, memory foam
BACKREST	Foam L 25/15 and insert filled
FEET	Wooden feet, varnished with







with wooden panel elements

m)

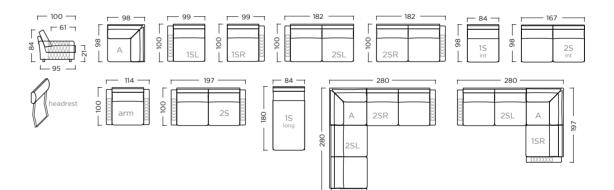
m, natural feathers with silicone balls

d with memory and silicone balls in a cofline cover

n PU lacquer







186 | SOFAS



METROPOLIS

Sophisticated design in a small package



FRAME	Solid beech wood reinforced
SUPPORT	Crossed elastic webbing (7 cr
SEATING	HR foam 35/36, feathers with
BACKREST	Feathers with silicone balls
FEET	Inox metal feet or varnished i







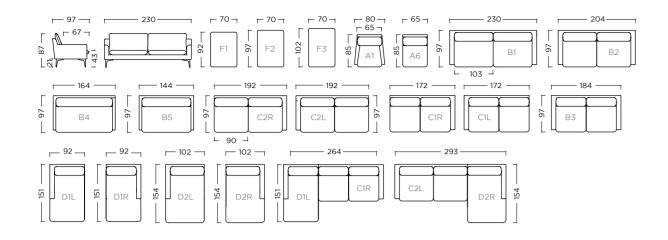
with wooden panel elements


m)

n silicone balls

d in RAL color













MODENA

Combination of different **raw materials** and innovative mechanism in backrest and **armrest parts** make the design of this corner sofa **exceptional**



FRAME	Solid beech wood reinforced wit backrest
SUPPORT	Crossed elastic webbing (7 cm
SEATING	Highly elastic polyurethane H
BACKREST	Highly elastic polyurethane L
FEET	Metal feet varnished in RAL co color
OPTIONS	Mechanism for adjustable arn







vith wooden panel elements/ oak frame and oak panels in

m)

HR foam 35/36 in a cofline cover

L foam 25/15 in a cofline cover

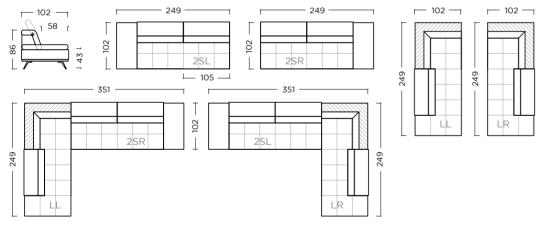
color, oak frame varnished with PU lacquer or in RAL

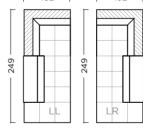
rmrests and headrests (multiple positions)
















MORFEO

Designed for the **urban elements** and therefore **dimensionally adapted** to the size of modern apartments



FRAME	Solid beech wood reinforced wit
SUPPORT	Crossed elastic webbing (7 cm
SEATING	HR foam 35/36 in a cofline cov
BACKREST	Foam L 25/15 and N 25/38 in a
FEET	Oak feet – stained, varnished in








ith wooden panel elements

m)

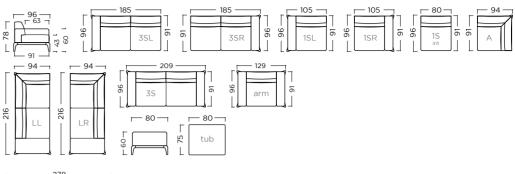
over

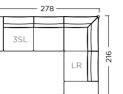
a cofline cover

n PU lacquer or in RAL color, burning wood effect















ONIX

Designed for the **urban elements** and therefore **dimensionally adapted** to the size of modern apartments

FRAME	Solid beech wood reinforced wi
SUPPORT	Crossed elastic webbing (7 c
SEATING	Highly elastic polyurethane H
BACKREST	Highly elastic polyurethane L
FEET	Wood-stain, polyurethane vai chart









with wooden panel elements

cm)

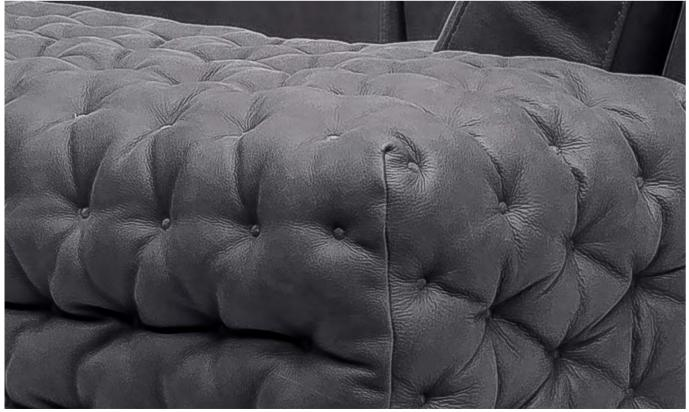
HR foam 35/36 and natural feathers from silicone balls

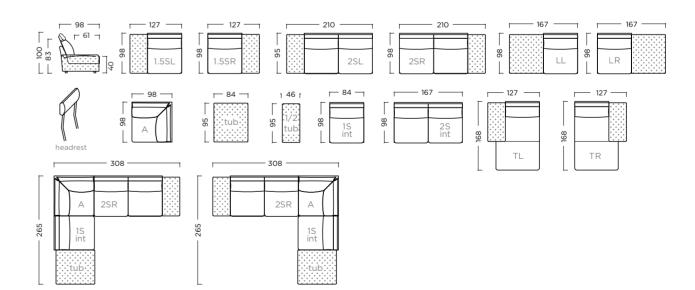
L foam 25/15 and silicone balls

arnish, cover polyurethane paint according to RAL









210 | SOFAS



OXFORD

Designed for the **urban elements** and therefore **dimensionally adapted** to the size of modern apartments



FRAME	Solid beech wood reinforced wit
SUPPORT	Crossed elastic webbing (7 cr
SEATING	Highly elastic polyurethane H
BACKREST	Highly elastic polyurethane L
FEET	Metal foot - color according to
OPTIONS	Mechanism for correcting the







ith wooden panel elements

m)

IR foam 35/36 and natural feathers with silicone balls

foam 25/15 in a cofline cover

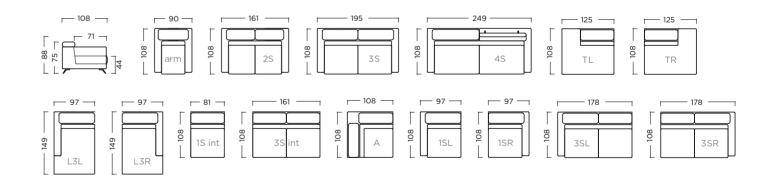
to RAL chart

e headrest













A combination of **unusual design** and **comfort** will not leave you indifferent



FRAME	Solid beech wood reinforced v
SUPPORT	Crossed elastic webbing (7 cn
SEATING	HR foam 35/36 in coflin cover
BACKREST	Highly elastic polyurethane L
FEET	Cast aluminum painted accor







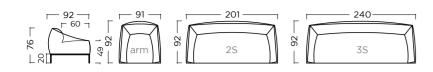
with wooden panel elements/metal construction

:m)

foam 25/15 in a conflin cover

ording to RAL chart; OPTIONS - sleep mechanism













PROCIDA

Simple lines and **minimal aesthetics**. The **adjustable** mechanism in backrest cushions allows **different seating** depths



FRAME	Solid beech wood reinforced v
SUPPORT	Crossed elastic webbing (7 cm
SEATING	HR foam 35/36 in coflin cover
BACKREST	Foam L 25/15, feathers with sili
FEET	Steel painted according to RA
OPTIONS	Depth-changing mechanism







with wooden panel elements

m)

.

ilicone balls

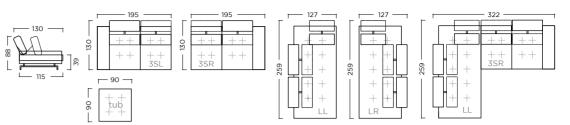
AL, at the customer's request stainless steel INOX

for backrest cushions













228 | SOFAS





The softness of the seats and backrests reflects **urban style** and expresses comfort



FRAME	Solid beech wood reinforced
SUPPORT	Wave springs
SEATING	HR foam 35/36, feathers, mem
BACKREST	Foam N 25/38, minced foam a
FEET	Wood-stain, polyurethane var RAL map
OPTIONS	INOX feet







with wooden panel elements

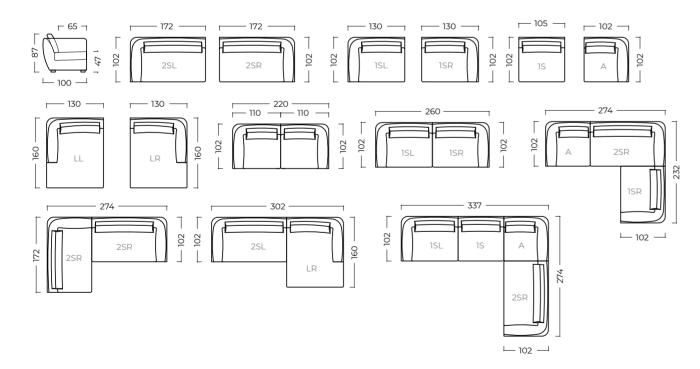
mory foam, silicone balls

and silicone balls

arnish, covering polyurethane paint according to the













Minimalist look, harmony of the shapes, wooden frame combined with metal FEET and movable backrest cushions are elements which give Samoa comfort and simplicity



FRAME	Solid beech wood reinforced wit
SUPPORT	Crossed elastic webbing (7 cr
SEATING	HR foam 35/36, feathers, men
BACKREST	Metal frame, foam N 25/38, H
FEET	Metal feet varnished in RAL c
OPTIONS	Wooden frame, base, color ac burnt wood effect



vith wooden panel elements

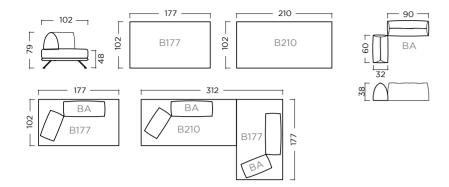
m)

mory foam and silicone in coflin cover


HR 35/36 in coflin cover

color

according to the RAL chart, polyurethane varnish and







240 | SOFAS





Quality **filling** of the seats and backrest cushions guarantees exceptional comfort and **warm family moments**

FRAME	Solid beech wood reinforced wit
SUPPORT	Wave springs
SEATING	Feathers, memory foam and silio ty 55 m3/m2
BACKREST	Feathers, memory foam, silico
FEET	Wooden feet – stained, varnisl



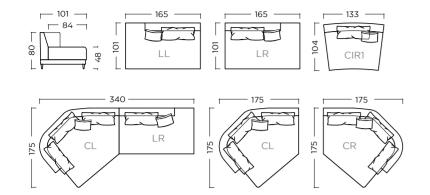



*i*th wooden panel elements

licone, covered with memory foam board of specific densi-

cone

shed with PU lacquer or in RAL color













SORRENTO

Sophisticated **appearance** - for people with special taste

FRAME	Solid beech wood reinforced
SUPPORT	Wave springs/Crossed elastic
SEATING	HR foam 35/36 in coflin cover
BACKREST	Foam L 25/15 and N 25/38 in a
FEET	Wooden feet – varnished with









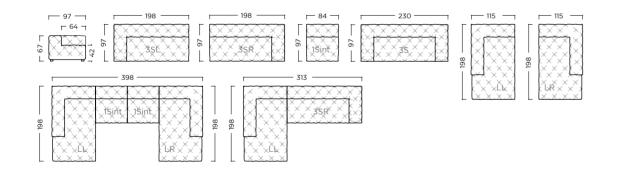
with wooden panel elements

c webbing (7cm)

a conflin cover

ith PU lacquer or in RAL color









SUNSET

Deep seating with large and soft cushions will provide the **perfect** position for rest



FRAME	Solid beech wood reinforced v
SUPPORT	Crossed elastic webbing (7 cm
SEATING	HR foam 35/36, feathers with s
BACKREST	Feathers with silicone balls
FEET	Wooden feet – varnished with



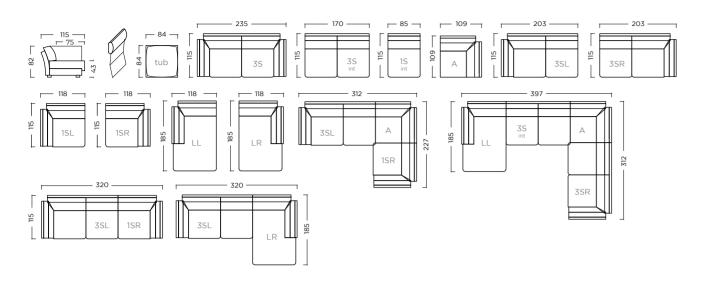


with wooden panel elements

m)

n silicone balls

h PU lacquer or in RAL color













Modular elements and dedication to detail for **contemporary design** lovers



FRAME	Solid beech wood reinforced wi
SUPPORT	Crossed elastic bands 7 cm w
SEATING	Highly elastic polyurethane H
BACKREST	Silicone balls
FEET	Metallic-color according to th







with wooden panel elements

wide

HR foam 35/36, feathers with silicone balls

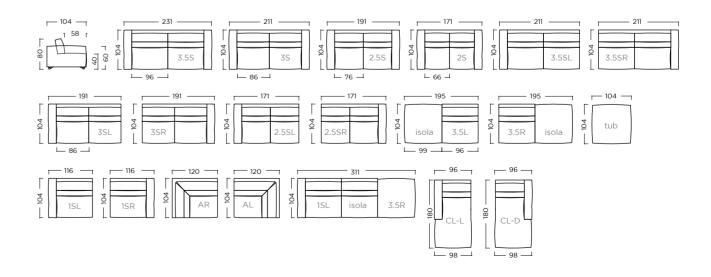
he RAL color











264 | SOFAS



TOLEDO

An **unusual** model that shows an exceptional **craftsmanship**



FRAME	Solid beech wood reinforced
SUPPORT	Crossed elastic webbing (7 cr
SEATING	Foam L 25/15 and HR 35/36 in
BACKREST	Foam L 25/15 and HR 35/36 in
FEET	Plastic feet 25mm







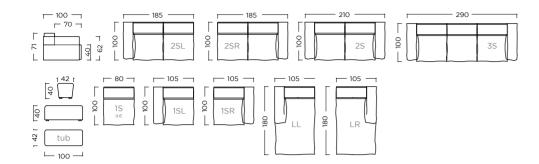
d with wooden panel elements

cm)

in a conflin cover

in a conflin cover

















A **modern design** that does not ignore **ergonomic** requirements



FRAME	Solid beech wood reinforced v
SUPPORT	Crossed elastic webbing (7 cm
SEATING	HR foam 35/36 and foam L 25
BACKREST	Foam L 25/15 and N 25/38 in a
FEET	Wooden feet – stained, varnisł







with wooden panel elements


m)

25/15 in a conflin cover

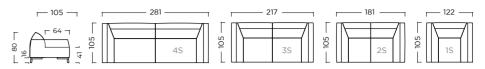
a conflin cover

shed with PU lacquer or in RAL color













VICTORIA

A **modern design** that does not ignore **ergonomic** requirements



FRAME	Solid beech wood reinforced wi
SUPPORT	Arc wave springs
SEATING	Highly elastic polyurethane H
BACKREST	Highly elastic polyurethane N
FEET	Plastic
OPTIONS	Possibility to choose armrests







with wooden panel elements

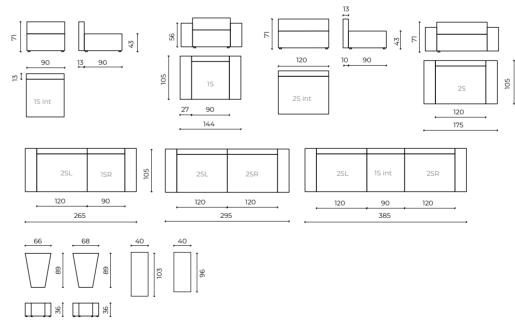
HR foam 35/36 in a coflin cover

N foam 25/38 and memory, silicone balls

ts and back









FRAME	Solid beech wood reinforced wit
SUPPORT	Arc wave springs
SEATING	Highly elastic polyurethane H
BACKREST	Highly elastic polyurethane N
FEET	Plastic
OPTIONS	Possibility to choose armrests





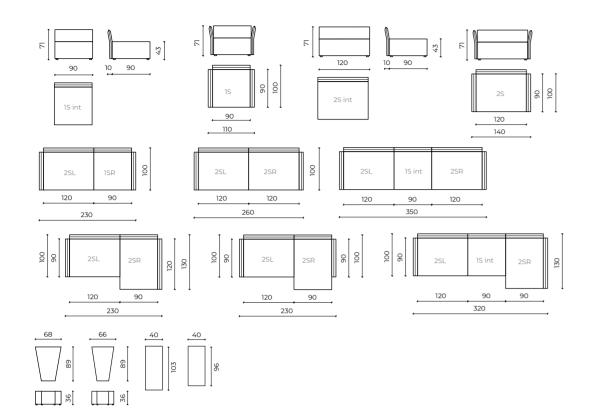


*i*th wooden panel elements

HR foam 35/36 in a coflin cover

N foam 25/38 and memory, silicone balls

ts and back

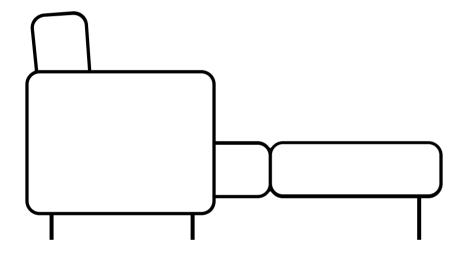








SOFAS | **287**



SOFA BEDS

You can indulge yourself in a **lifetime** of quality **sleep** and contentment that you deserve without sacrificing style for **function** in your home.



A modern design that does not ignore ergonomic requirements





TECHNICAL INFORMATION :

FRAME	Solid beech wood reinforced wi
SUPPORT	Crossed elastic bands 7 cm w
SEATING	Highly elastic polyurethane H
BACKREST	Highly elastic polyurethane L
FEET	Metal feet varnished in RAL c
OPTIONS	Sleeping mechanism









with wooden panel elements

wide

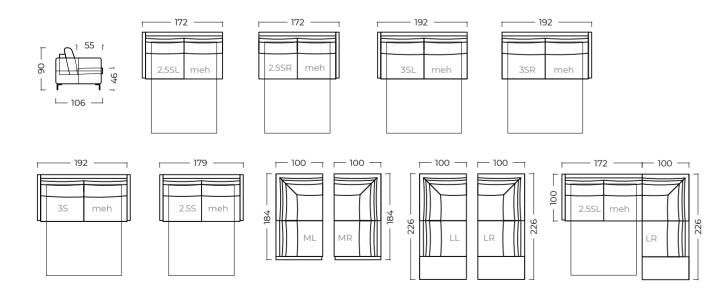
HR foam 35/36 in a conflin cover


L foam 25/15 in a conflin cover

color











BARCELONA

A perfectly **balanced combination** of comfort and **functionality** is something that makes this piece of furniture so special



FRAME	Solid beech wood reinforced wi
SUPPORT	Under seat: arc wave spring; u
SEATING	HR foam 35/36 in coflin cover
BACKREST	HR foam 35/36 in coflin cover
FEET	Wooden feet – varnished with
OPTIONS	Sofa bed mechanism





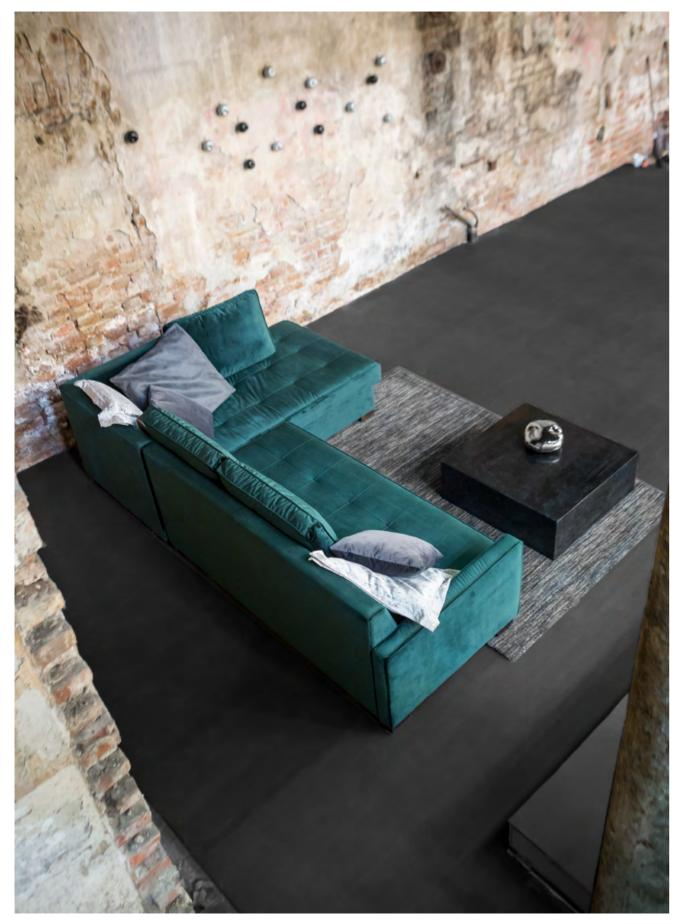
with wooden panel elements

; under the mattress: crossed elastic bands 7cm

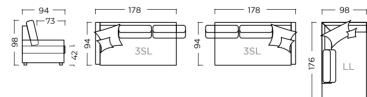
r in a conflin cover

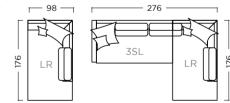
r in a conflin cover

th PU lacquer or in RAL color













Model that is equally **exclusive** and functional. **Powerful and stylish**. Smart and simple. The whole couch folds out into a bed with a mattress adequate for everyday sleeping


TECHNICAL INFORMATION :

FRAME	Solid beech wood reinforced
SUPPORT	Crossed elastic webbing (7cm
SEATING	HR foam 35/36 in coflin cover
BACKREST	Foam L 25/15 in coflin cover
FEET	Metal feet varnished in RAL co
OPTIONS	Sofa bed mechanism








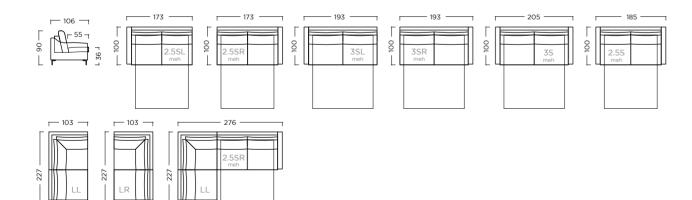


with wooden panel elements

m)/ Sofa bed mechanism

color











MARKO

A model of **simple design** with sleeping bed of **extreme** quality. It offers three different types of armrests and gives a lot of space for **personalization** and creativity

TECHNICAL INFORMATION :

FRAME	Solid beech wood reinforced
SUPPORT	Crossed elastic webbing (7cm
SEATING	HR foam 35/36 in coflin cover
BACKREST	Foam L 25/15 and N 25/38 in c
FEET	Wooden feet – varnished with
OPTIONS	Sofa bed mechanism









with wooden panel elements

m)/ Sofa bed mechanism

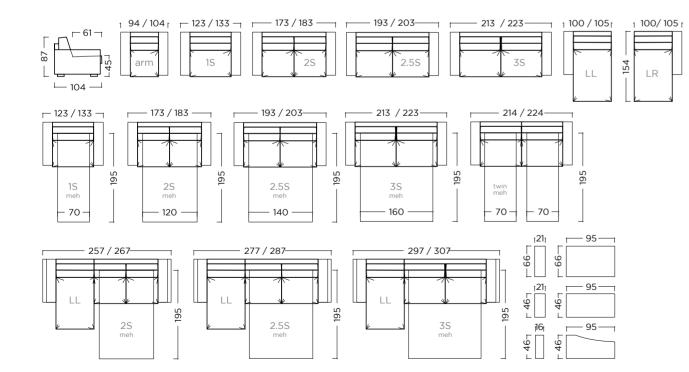
coflin cover

th PU lacquer or in RAL color













MATRIX

The **Comfortable** Sofa design is a perfect option for living rooms, family rooms, bedrooms, guest rooms and more. Its lush, pillow like back and **deep seat** will keep you **comfortable** during any occasion. The soft, quilted top will soothe your body and mind as you **relax**.



FRAME	Solid beech wood reinforced wit
SUPPORT	Mechanism
SEATING	Highly elastic polyurethane H
BACKREST	Highly elastic polyurethane L
FEET	Wooden feet-stain, polyureth RAL chart
OPTIONS	Sofa bed mechanism mattree





*i*th wooden panel elements

HR foam 35/36 in coflin cover

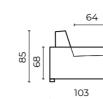
L foam 25/15 in coflin cover

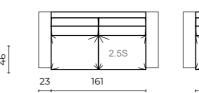
hane varnish, cover polyurethane paint according to

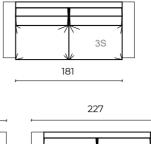
ess 13cm

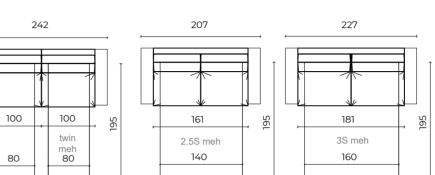
















OPIUM

Opium belongs to the collection of **functional sofa beds** suitable for everyday sleeping. **Easy-to-day** use and elegant at the same time, may be the best choice to equip **urban** housing



TECHNICAL INFORMATION:

FRAME	Solid beech wood reinforced wit
SUPPORT	Wire core
SEATING	Highly elastic polyurethane HI
BACKREST	Silicone balls
FEET	Wooden-stain, polyurethane var map/plastic 20mm
OPTIONS	Sleeping mechanism








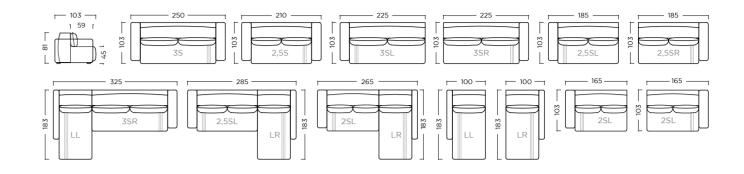
*i*th wooden panel elements


IR foam 35/36 and L foam 25/15 in a conflin cover

rnish, covering polyurethane paint according to the RAL











PANAMA

Opium belongs to the collection of **functional sofa beds** suitable for everyday sleeping. **Easy-to-day** use and elegant at the same time, may be the best choice to equip **urban** housing



FRAME	Solid beech wood reinforced
SUPPORT	Crossed elastic webbing (7cm
SEATING	HR foam 35/36 in coflin cover
BACKREST	Highly elastic polyurethane H
FEET	Mechanism
OPTIONS	Sofa bed mechanism







with wooden panel elements

m)/ Sofa bed mechanism

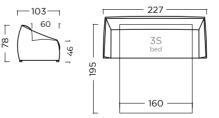
r in a conflin cover

HR foam 35/36, sponge casting in a conflin cover













Modern sofa bed that, with its design, functionality and comfort suits different tastes and definitions of **beauty**

TECHNICAL INFORMATION :

FRAME	Solid beech wood reinforced
SUPPORT	Sofa bed mechanism
SEATING	HR foam 35/36 in coflin cover
BACKREST	M foam 18/15 in coflin cover
FEET	Mechanism
OPTIONS	Sofa bed mechanism





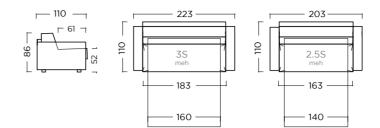


334 | SOFA BEDS

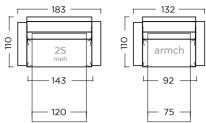
with wooden panel elements













SLEEPOVER

Corner sofa created in order to deliver great **comfort** and **functionality**. It belongs to the program of practical pieces made for furnishing apartments and flats



TECHNICAL INFORMATION:

FRAME	Solid beech wood reinforced
SUPPORT	Wave springs
SEATING	Highly elastic polyurethane H
BACKREST	Silicone in coflin cover
FEET	Wooden feet – varnished with
OPTIONS	Sofa bed mechanism







with wooden panel elements

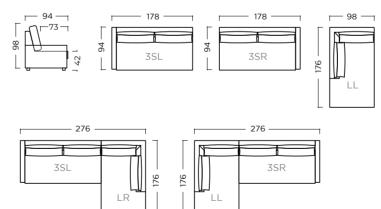
HR foam 35/36, feathers, silicone balls in a coflin cover

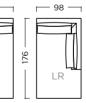
h PU lacquer or in RAL color











TANGO MOBILE

Tango mobile responds to the needs of contemporary urban family which, in its limited space, wants a piece of useful furniture. Functionality combined with original design make the true uniqueness of this model





TECHNICAL INFORMATION :

FRAME	Solid beech wood reinforced wit
SUPPORT	Wire core
SEATING	HR foam 35/36 in coflin cover
BACKREST	Memory foam, silicone
FEET	Wooden feet – varnished with
OPTIONS	Sleeping mechanism

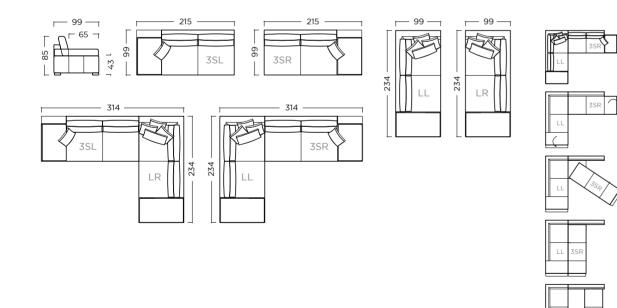


*i*th wooden panel elements

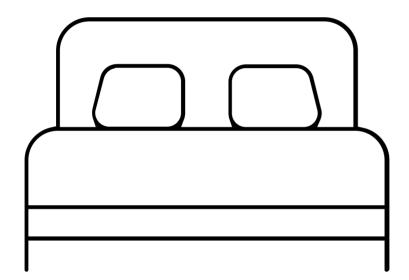
h PU lacquer or in RAL color











BEDS

Handmade with such unique and complex designs. Our beds add a touch of **luxury** to your living space, with a touch of **comfort**.



BELLA

Beautifully shaped **pillow-style** headboard is filled with foam for a soft yet firm touch



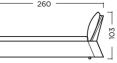


TECHNICAL INFORMATION :

FRAME	Solid beech wood reinforced with wooden pa
FILLING	Highly elastic polyurethane N foam 25/15 and cover
FEET	Wooden feet varnished with PU lacquer
OPTIONS	Comfort and classic mechanism, box for shee
BASE	Foam N 18/30

SCHEMATICS :





panel elements

nd foamN 25/38, in a cofline

eet storage

BEDS | **353**



BIJOU

One word that describes it entirely... Luxury

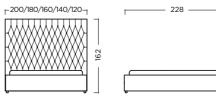




TECHNICAL INFORMATION :

FRAME	Solid beech wood reinforced with wooden pa
FILLING	Foam N 25/38
FEET	Wooden feet varnished with PU lacquer
OPTIONS	Comfort and classic mechanism, box for shee
BASE	Foam N 18/30

SCHEMATICS :



oanel elements

et storage

BEDS | **355**



CLAUDIA

The best choice for those who put **aesthetic** in the first place

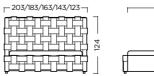


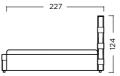


TECHNICAL INFORMATION :

FRAME	Solid beech wood reinforced with wooden pa
FILLING	Foam N 25/38
FEET	Wooden feet varnished with PU lacquer
OPTIONS	Comfort and classic mechanism, box for she
BASE	Foam N 18/30

SCHEMATICS :





panel elements

eet storage

BEDS | 357



CLIO

Simple, but beautiful. The true **modern elegance** that fits all kinds of bedroom styles

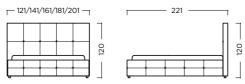




TECHNICAL INFORMATION :

FRAME	Solid beech wood reinforced with wooden pa
FILLING	Foam N 25/38 in coflin cover
FEET	Wooden feet varnished with PU lacquer
OPTIONS	Comfort and classic mechanism, box for shee
BASE	Foam N 18/30

SCHEMATICS :



panel elements

eet storage

BEDS | **359**



ELEONORA

The possibility of **combining** different materials gives this bed special charm, by making it **urban and chic** on one hand, and on the other extremely elegant

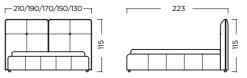




TECHNICAL INFORMATION :

d beech wood reinforced with wooden p
m N 25/38
oden feet varnished with PU lacquer
nfort and classic mechanism, box for she
m N 18/30

SCHEMATICS :



panel elements

eet storage

BEDS | **361**



KOENA

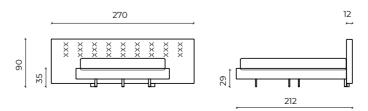
The island of **Hawaii** is often referred to as the, "Middle of Nowhere with the **Best of Everything**". You might consider this an act of nature spiritually and physically. Koena is the next logical step in **relaxation**, together with the softness and "**Reiki-oo**" shape, a sense of comfort is right here for you. **Balanced** as all things should be.



TECHNICAL INFORMATION :

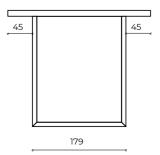
FRAME	Load-bearing elements made of solid beech r panels
FILLING	Highly elastic polyurethane N foam 25/38
FEET	Metal - color according to RAL chart
BASE	Load-bearing elements made of solid beech r panels

SCHEMATICS :



reinforced with panel

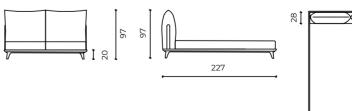
reinforced with panel





FRAME	Load-bearing elements made of solid beech r panels
FILLING	Highly elastic polyurethane HR foam 35/36 I L silicone balls in a coflin cover
FEET	Wood-stain, polyurethane varnish, cover poly ing to RAL chart
BASE	Latoflex frame
FEET	silicone balls in a coflin cover Wood-stain, polyurethane varnish, cover p ing to RAL chart

SCHEMATICS :



LAGOM

Lagom. Swedish for neither too much nor too little, created for life's everyday moments. It looks after all the details of its guests in a warm, generous way. It's a thing of serenity, perfect for a time out of the chaos. With this new ottoman bed, your sleeping space will be transformed into a calm and comfortable place.



reinforced with panel

L foam 25/15 memory,

yurethane paint accord-



BEDS | **365**



MATEO

The combination of a wooden frame and a **modern head board** for comfortable and **timeless** ambients

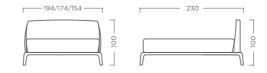




TECHNICAL INFORMATION :

FRAME	Solid beech wood reinforced with wooden pa
FILLING	Foam N 25/38
FEET	Wooden frame stained, varnished with PU la burnt wood effect
OPTIONS	Latoflex frame
BASE	Foam N 25/38

SCHEMATICS :



panel elements

lacquer, in RAL color and



MORFEO

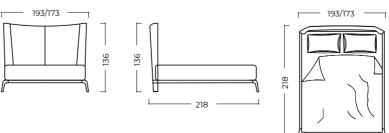
A passion for craftsmanship ensues throughout the design of the Morfeo sofa. Reduced to a series of straight seams and textured stitches, the appearance is harmonious and balanced, in contrast to the busy urban environment. Its straight lines are a continuous part of the design, which completes the overall **harmony** of the piece.



TECHNICAL INFORMATION :

FRAME	Load-bearing elements made of solid beech panels
FILLING	Highly elastic polyurethane N foam 25/38
FEET	Wood-stain, polyurethane varnish, cover poly ing to RAL chart
BASE	Frame covered with leather
OPTIONS	Latoflex frame

SCHEMATICS :



reinforced with panel

yurethane paint accord-

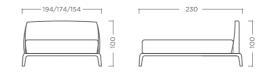


BEDS | 369



FRAME	Solid beech wood reinforced with wooden pa
FILLING	Foam N 25/38 in coflin cover
FEET	Wooden feet varnished with PU lacquer
OPTIONS	Comfort and classic mechanism, box for shee
BASE	Foam N 18/30

SCHEMATICS :





SANDRA

The combination of a wooden frame and a **modern head board** for comfortable and **timeless** ambients

panel elements

eet storage

BEDS | **371**



ENDLESS POSSIBILITY OF COMBINATION

One of the models that offers more choice than the others. By combining different sizes, types and materials of elements it offers, create a unique product.

40

Lan-

SELECTION OF WALLPANELS

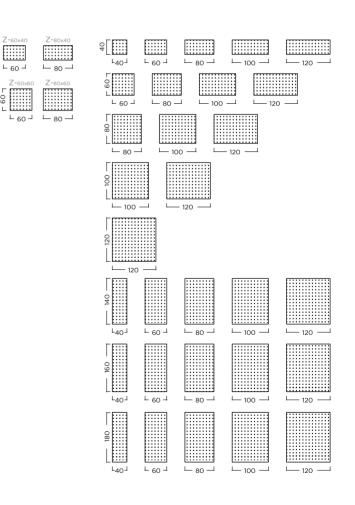
ADDA



WALLPANEL

Model that gives a **lot of space** for customization. There is a choice between three types of bases and much more **wall panels**. The combination of different wall panels and bases gives every bed touch of **uniqueness**



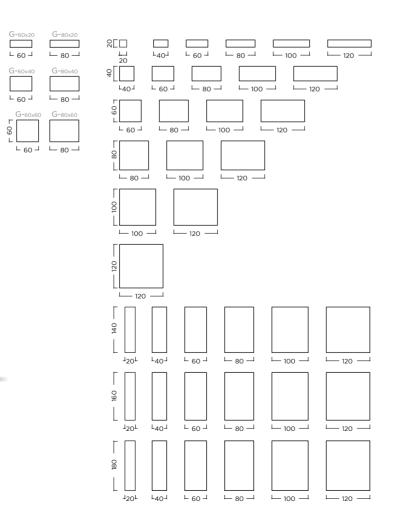




SQUARE







R-60x40

₹ 4

G-40x20 R L₄₀J

G-40×40 G-40×40

L401

R-80x40 ₩₩₩ ₩ 80 ₩

°₹[L₄₀↓

L 80 -

L____ 120 ____

∟ 60 ⊣

∟ 60 ⊣

⊢ 60 ⊣

140

L₄₀J

L₄₀J

₩ ⊾ ₆₀ ⊥

L 100 L

L 80 −

∟ 80 ⊣

L____ 120 ____

L 100 -

└─ 100 *─*

L 100 -

L- 120 ----

L____ 120 ____

L 120 -



T1



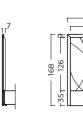
64 -60×40

∟ 60 ⊣

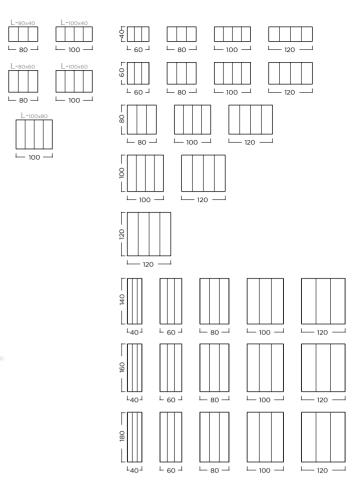
∟ 80 →

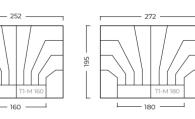
T2

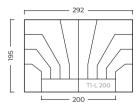




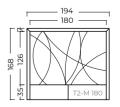
STRIPES

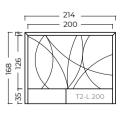




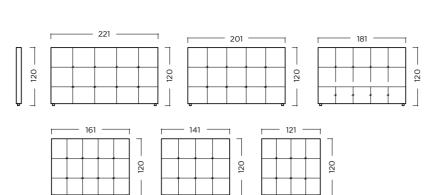








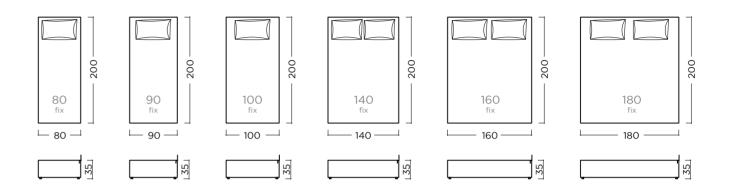




SELECTION OF BASES

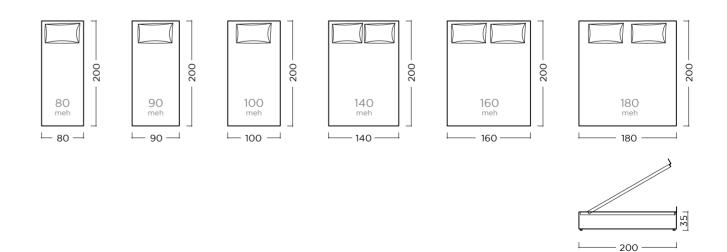
FIX

Fixed mattress supports. Upholstered on four sides and the upper side made of reinforced plywood upholstered with anti-slip material.



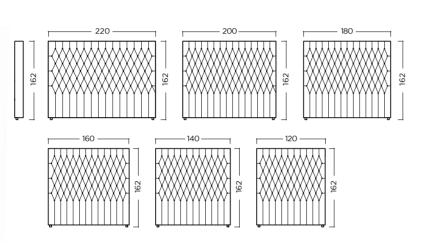
MECHANISM

Mattress supports with linen storage and latoflex base. Lifting the pantry to the head of the base.



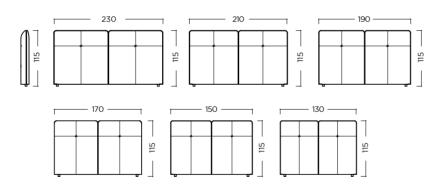
BIJOU





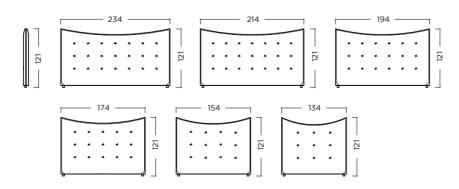
ELEONORA





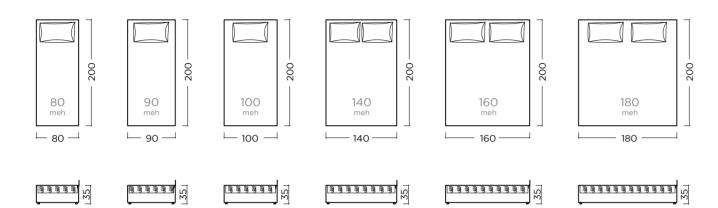
SANDRA



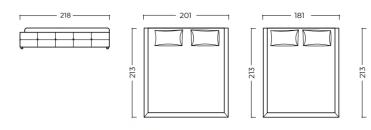


SPRING BOX

Fixed mattress supported with additional 11 cm high wire core base. Upper side made of non-slip material.

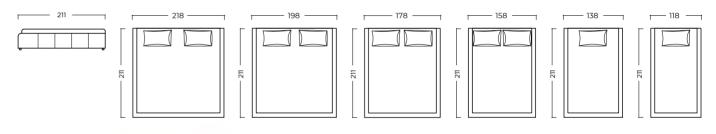




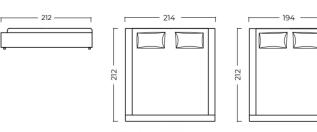




ELEONORA

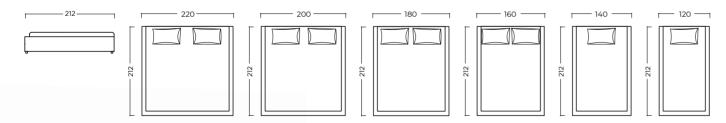


SANDRA

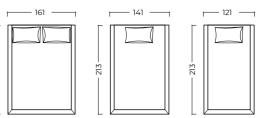


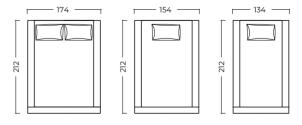


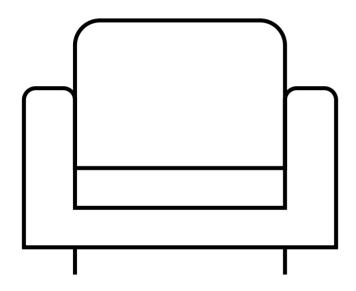
BIJOU









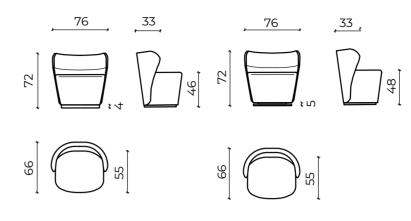


ARMCHAIRS AND **OTTOMANS**

Embodiment of fashion and detail, sense of refreshment which enables you to **lead** your luxurious life with style.



FRAME	Solid beech/oak wood stained, varnished with PU lacquer, in RAL color
SUPPORT	Solid beech/oak wood
SEATING	Highly elastic polyurethane HR foam 35/36, natural feathers, silicone balls
BACKREST	Highly elastic polyurethane HR foam 35/36, natural feathers, silicone balls
FEET	Solid beech/oak wood stained,varnished with PU lacquer, in RAL color



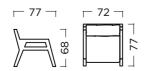
AGORA





TECHNICAL INFORMATION :

FRAME	Solid beech wood reinforced with wooden panel elemen
SUPPORT	Crossed elastic bands 7 cm wide
SEATING	highly elastic polyurethane HR foam 35/36, in a coflin cover
BACKREST	Highly elastic polyurethane N foam 25/38
FEET	MDF base-stain, polyurethane varnish, cover polyurethane paint according to RAL chart
OPTIONS	Swivel mechanism







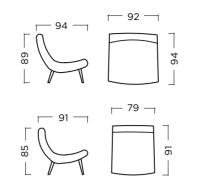
ALICE



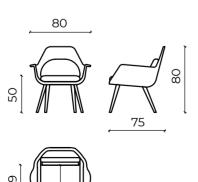
AURORA

TECHNICAL INFORMATION :

FRAME	Solid beech wood reinforced with wooden panel elements
SEATING	Highly elastic polyurethane HR foam 47/90, foam HR 35/36 in a conflin cover
BACKREST	Highly elastic polyurethane HR foam 47/90, foam L 25/15
FEET	Wood-stain, polyurethane varnish, cover polyurethane paint according to RAL chart









TECHNICAL INFORMATION :

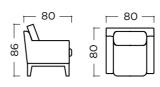
FRAME	Solid beech wood reinforced with wooden panel elements
SUPPORT	Crossed elastic webbing (7 cm)
SEATING	HR foam 35/36
BACKREST	HR foam 35/36
FEET	Wooden feet stained, varnished with PU lacquer, in RAL color

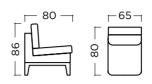
BEATRICE





FRAME	Load-bearing elements made of solid beech reinforced with panel panels
SUPPORT	Crossed elastic webbing (7 cm)
SEATING	Highly elastic polyurethane HR foam 35/36, in a confluent cover
BACKREST	Highly elastic polyurethane N foam 25/38
FEET	Metal - color according to RAL chart







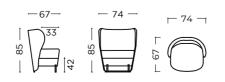




TECHNICAL INFORMATION :

FRAME	Solid beech wood reinforced with wooden panel elements
SUPPORT	Crossed elastic webbing (7 cm)
SEATING	Highly elastic polyurethane HR foam 35/36, in a confluent cover
BACKREST	Natural feathers, silicone balls
FEET	Wood-stain, polyurethane varnish, cover polyurethane paint according to RAL chart





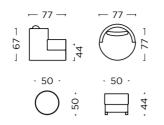


CHELSEA



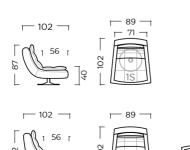


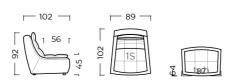
FRAME	Solid beech wood reinforced with wooden panel elements
SUPPORT	Crossed elastic webbing (7 cm)
SEATING	HR foam 35/36 in a conflin cover
BACKREST	HR foam 35/36 in a conflin cover
FEET	Metal rotating feet for armchair -inox



CITY









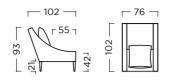
TECHNICAL INFORMATION :

FRAME	Solid beech wood reinforced with wooden panel elements
SUPPORT	Crossed elastic webbing (7 cm)
SEATING	HR foam 35/36 in coflin cover
BACKREST	Silicon balls
FEET	Rotating base



CORNER

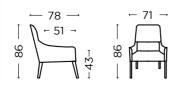
FRAME	Solid beech wood reinforced with wooden panel elements
SUPPORT	Crossed elastic webbing (7 cm)
SEATING	HR foam 35/36 in coflin cover
BACKREST	HR foam 35/36 in coflin cover
FEET	Wooden feet stained, varnished with PU lacquer, in RAL color



DEAN









TECHNICAL INFORMATION :

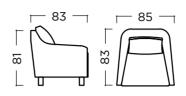
FRAME	Solid beech wood reinforced with wooden panel ele- ments
SUPPORT	Crossed elastic webbing (7 cm)
SEATING	HR foam 35/36 in a conflin cover
BACKREST	Silicone balls
FEET	Metal feet varnished in RAL color



GALAXY

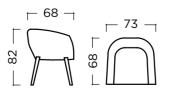


FRAME	Load-bearing elements made of solid beech reinforced with panel panels
SUPPORT	Plywood
SEATING	Highly elastic polyurethane HR foam 35/36, in a conflin cover
BACKREST	Highly elastic polyurethane N foam 25/38
FEET	Wood-stain, polyurethane varnish, covering polyurethane paint according to the RAL color











TECHNICAL INFORMATION :

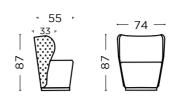
FRAME	Solid beech wood reinforced with wooden panel elements
SUPPORT	Crossed elastic webbing (7 cm)
SEATING	HR foam 35/36 in a cofline cover
BACKREST	Natural feathers, silicone balls
FEET	Metal - stainless steel and painted according to RAL color



HUG



FRAME	Solid beech wood reinforced with wooden panel elements
SUPPORT	Crossed elastic webbing (7 cm)
SEATING	HR foam 35/36 in coflin cover
BACKREST	Foam N 25/38
FEET	Plastic feet 50 mm



JERRY







TECHNICAL INFORMATION :

FRAME	Solid beech wood reinforced with wooden panel elements
SUPPORT	Crossed elastic webbing (7 cm)
SEATING	HR foam 35/36 in coflin cover
BACKREST	Foam N 25/38
FEET	Mediapan base-stain, polyurethane varnish, covering polyurethane paint according to the RAL color

JERRY LUX



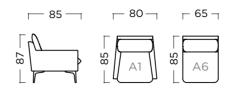


FRAME	Solid beech wood reinforced with wooden panel elements
SUPPORT	Crossed elastic webbing (7 cm)

SEATING HR foam 35/36 in coflin cover

BACKREST Foam N 35/43

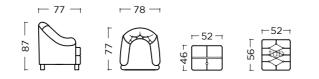
FEET Wooden feet stained, varnished with PU lacquer, in RAL color



MADALENA









TECHNICAL INFORMATION :

FRAME	Solid beech wood reinforced with wooden panel elements
SUPPORT	Crossed elastic webbing (7 cm)
SEATING	HR foam 35/36, feathers with silicone
BACKREST	Feathers with silicone balls
FEET	Inox metal feet or varnished in RAL color

METROPOLIS

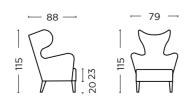


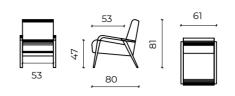
FRAME	Solid beech wood reinforced with wooden panel elements, backrest of cold pressed beech plywood
SUPPORT	Crossed elastic webbing (7 cm)
SEATING	Highly elastic polyurethane HR foam 35/36, in a cofline cover
BACKREST	Highly elastic polyurethane HR foam 35/36; pillow filled with silicone balls
FEET	Wooden feet stained, varnished with PU lacquer, in RAL color
OPTIONS	Swivel mechanism

NEO











TECHNICAL INFORMATION :

FRAME	Solid beech wood reinforced with wooden panel elements
SUPPORT	Straight wave springs
SEATING	Highly elastic polyurethane HR foam 35/36
BACKREST	Highly elastic polyurethane HR foam 35/36
FEET	Wood-stain, polyurethane varnish, cover polyurethane paint according to RAL chart
OPTIONS	Leather on the armrest



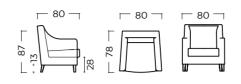




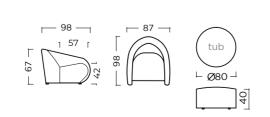
RONDO

TECHNICAL	NFORMATION:
------------------	--------------------

FRAME	Solid beech wood reinforced with wooden panel elements
SUPPORT	Crossed elastic webbing (7 cm)
SEATING	Highly elastic polyurethane HR foam 35/36, in a cofline cover
BACKREST	HR foam 35/36 in a cofline cover
FEET	Plastic feet 20mm









TECHNICAL INFORMATION :

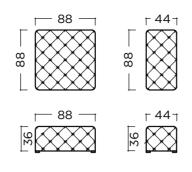
FRAME	Solid beech wood reinforced with wooden panel elements
SUPPORT	Wave spings
SEATING	Highly elastic polyurethane HR foam 35/36, in a cofline cover
BACKREST	Foam N 25/38
FEET	Wooden feet stained, varnished with PU lacquer, in RAL color or with effect "burned" wood







FRAME	Solid beech wood reinforced with wooden panel elements
SUPPORT	Wooden panel elements
SEATING	HR foam 35/36 and foam L 25/15 in coflin cover
FEET	Wooden feet stained, varnished with PU lacquer or in RAL color

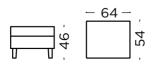




TECHNICAL INFORMATION :

FRAME	Solid beech wood reinforced with wooden panel elements
SUPPORT	Wooden panel elements
SEATING	Foam N 25/38
FEET	Plastic feet 20 mm

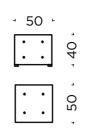
BERGERE



CHESTER



FRAME	Solid beech wood reinforced with wooden panel elements
SUPPORT	Wave springs
SEATING	HR foam 35/36, foam L 25/15 and N 25/38
FEET	Wooden feet stained, varnished with PU lacquer, in RAL color



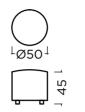




CUBO



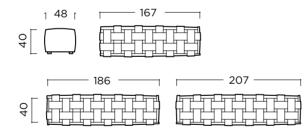




ELEGANT









TECHNICAL INFORMATION :

FRAME	Solid beech wood reinforced with wooden panel elements
SUPPORT	Wooden panel elements
SEATING	Foam N 25/38
FEET	Plastic feet 25 mm

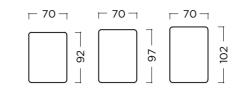
TECHNICAL INFORMATION :

FRAME	Solid beech wood reinforced with wooden panel elements
SUPPORT	Wooden panel elements
SEATING	HR foam 35/36 in coflin cover
FEET	Plastic feet 50 mm



JERRY







<u>ا62</u> الم

42 42

FRAME	Solid beech wood reinforced with wooden panel elements
SUPPORT	Crossed elastic bands 7 cm wide
SEATING	Highly elastic polyurethane HR foam 35/36
FEET	Metal - color according to RAL chart



TECHNICAL INFORMATION :

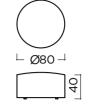
FRAME	Solid beech wood reinforced with wooden panel elements
SUPPORT	Crossed elastic webbing (7 cm)
SEATING	Feathers with silicon
FEET	Metal feet varnished in RAL color

408 | ARMCHAIRS AND OTTOMANS

KOENA

METROPOLIS



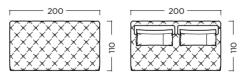


RONDO











TECHNICAL INFORMATION :

FRAME	Solid beech wood reinforced with wooden panel elements
SUPPORT	Crossed elastic webbing (7 cm)
SEATING	HR foam 35/36 in coflin cover
FEET	Plastic feet 20 mm

TECHNICAL INFORMATION :

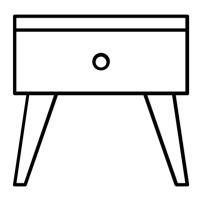
FRAME	Solid beech wood reinforced with wooden panel elements
SUPPORT	Crossed elastic webbing (7 cm)
SEATING	Foam N 25/38
FEET	Plastic feet 20mm



SAHARA



Finely selected high quality wood. Elegant design and its exquisite finish is sure to make an impression on any **timeless** decor.





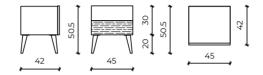


BASE Veneered MDF

FRONT Solid oak wood, veneered MDF

FEET Steel feet varnished in RAL color

HINGES Blum



OMNIA LUX N-60







TECHNICAL INFORMATION :

BASE	Veneered MDF
FRONT	Solid oak wood, veneered MDF
FEET	Steel feet varnished in RAL color or plastification according to samples
HINGES	Blum

OMNIA LUX N-45











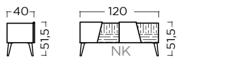
BASE Veneered MDF

FRONT Solid oak wood, veneered MDF

FEET Steel feet varnished in RAL color

HINGES Blum

OPTIONS Top in marble



$[120] \xrightarrow{120} 180$

TECHNICAL INFORMATION :

BASE	Veneered MDF
FRONT	Solid oak wood, veneered MDF
FEET	Steel feet varnished in RAL color or plastification according to samples
HINGES	Blum

OMNIA LUX NK-120







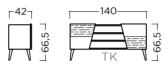


BASE Veneered MDF

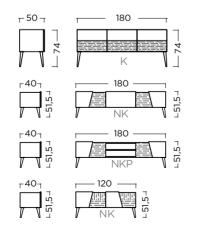
FRONT Solid oak wood, veneered MDF

FEET Steel feet varnished in RAL color

HINGES Blum







TECHNICAL INFORMATION :

BASE	Veneered MDF
FRONT	Solid oak wood, veneered MDF
FEET	Steel feet varnished in RAL color or plastification according to samples
HINGES	Blum

OMNIA LUX TK-140



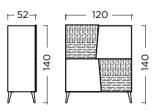
BASE	Veneered MDF
FRONT	Solid oak wood, veneered MDF
FEET	Steel feet varnished in RAL color
HINGES	Blum

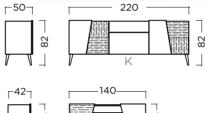


OMNIA LUX VK- 120

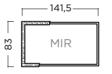












TECHNICAL INFORMATION :

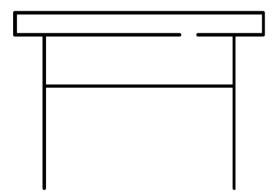
Veneered MDF
Solid oak wood, veneered MDF
Steel feet varnished in RAL color
Blum
Front covered with leather

OMNIA LUX K-220



DINING **PROGRAM**

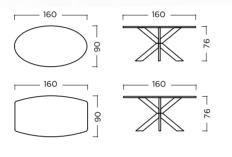
The **delicate** finishing and with some crisp lines of our dining set is designed for an **inviting** feel, adding a modern and stylish touch to your dining space.







ASTON





TECHNICAL INFORMATION :

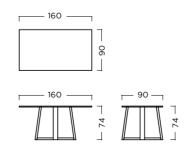
BASE	Steel frame varnished in RAL color	

TOP Veneered MDF, stain, PU varnish



TECHNICAL INFORMATION :

BASE	Steel frame varnished in RAL color
ТОР	Veneered MDF, stain, PU varnish

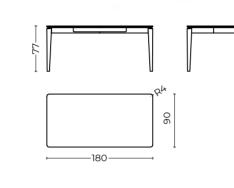




CONE

DINING PROGRAM | 425

ETERNA





- BASE Solid beech wood stained or painted in RAL color
- TOP Ceramic plate + MDF covering polyurethane paint according to the RAL map

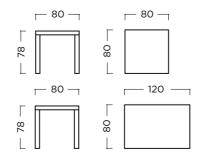






TECHNICAL INFORMATION :

BASE	Solid beech/oak wood	
ТОР	MDF varnished in RAL color	





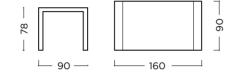
OM 250



DINING PROGRAM | 427



OM 260





TECHNICAL INFORMATION :

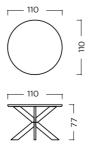
BASE	Solid beech/oak wood

TOP Veneered MDF/ MDF varnished in RAL color



TECHNICAL INFORMATION :

BASE	Steel frame varnished in RAL color
ТОР	Veneered MDF, stain, PU varnish



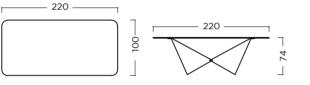


OPERA

DINING PROGRAM | 429



SPIDER





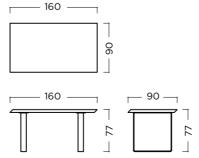


TECHNICAL INFORMATION :

BASE	Steel frame varnished in RAL color
ТОР	Basic board painted according to RAL card, table board compact board or veneered MDF, stain, PU varnish

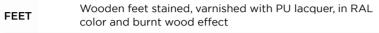


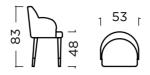
BASE	Steel frame varnished in RAL color
ТОР	Veneered MDF, stain, PU varnish





FRAMESolid beech / oak - stain, polyurethane varnish, cover
polyurethane paint according to RAL card, beech
plywood moldingsSUPPORTCrossed elastic webbing (7 cm)SEATINGHR foam 35/36 in a cofline coverBACKRESTFoam N 25/38





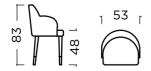
ARMONIA





TECHNICAL INFORMATION:

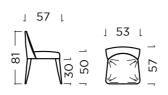
FRAME	Solid beech/oak wood varnished with PU lacquer, in RA color or with effect "burned" wood, backrest of cold pressed beech plywood	
SUPPORT	Crossed elastic webbing (7 cm)	
SEATING	HR foam 35/36 in a cofline cover	
BACKREST	Foam N 25/38	
FEET Wooden feet stained, varnished with PU lacquer, color and burnt wood effect		





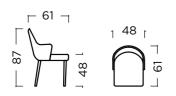


FRAME	Solid beech / oak - stain, polyurethane varnish, cover polyurethane paint according to RAL card, beech ply-wood moldings	
SUPPORT	SUPPORT Crossed elastic webbing (7 cm)	
SEATING	HR foam 35/36 in a cofline cover	
BACKREST	BACKREST Foam N 25/38	
FEET	Wooden feet stained, varnished with PU lacquer, in RAL color and burnt wood effect	











TECHNICAL INFORMATION :

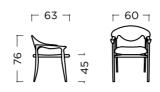
FRAME	Solid beech wood reinforced with wooden panel elements, backrest of cold pressed beech plywood	
SUPPORT	Crossed elastic webbing (7 cm)	
SEATING	Foam N 25/38	
BACKREST	Foam N 25/38	
FEET	Feet covered with leather or fabric	



IBICA



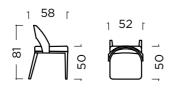
FRAME	Solid beech wood reinforced with wooden panel elements, backrest of cold pressed beech plywood	
SUPPORT	Crossed elastic webbing (7 cm)	
SEATING	Highly elastic polyurethane HR foam 35/36 in a cofline cover	
BACKREST	Foam N 25/38	
FEET	Wooden feet stained, varnished with PU lacquer, in RAL color and burnt wood effect	



LOLA









TECHNICAL INFORMATION :

FRAME	Solid beech / oak - stain, polyurethane varnish, cover polyurethane paint according to RAL card, beech plywood moldings	
SUPPORT	Cold pressed beech plywood	
SEATING	Foam N 25/38 in a cofline cover	
BACKREST	Foam N 25/38	
FEET	Wooden feet stained, varnished with PU lacquer, in RAL color and burnt wood effect	


SONATA



DINING PROGRAM | 437

COFFEE **TABLES**

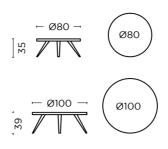
Whether is it a coffee table in the living room, hall, or parlor, this **modern design** tables will look **perfect** in all places. Perfect for those who enjoy living **exquisitely**.





BASE	Steel frame varnished in RAL color
ТОР	MDF varnished in RAL color

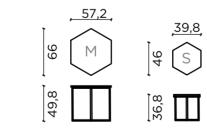
OPTIONS Top in marble











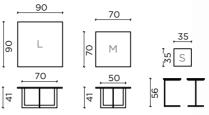
TECHNICAL INFORMATION :

BASE	Solid beech wood stained or painted in RAL color
ТОР	Veneered MDF/ MDF varnished in RAL color

440 | COFFE TABLES



BASE	Steel profiles varnished in RAL color
ТОР	Veneered MDF/ MDF varnished in RAL color



CT-12







— 120 — 60

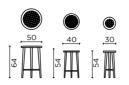
BASE	Inox	
ТОР	Veneered MDF	
OPTIONS	Top in marble	



BASE	Steel frame varnished in RAL color

TOP Veneered MDF/ MDF varnished in RAL color

OPTIONS Top in marble





TECHNICAL INFORMATION :

BASE	Solid beech/oak wood
ТОР	Solid beech/oak wood
OPTIONS	Top in leather or fur

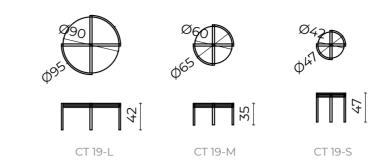
44



CT-16









<u> </u>





BASE Steel frame varnished in RAL color

TOP Ceramic plate

TECHNICAL INFORMATION :

BASE	Solid beech wood stained or painted in RAL color
ТОР	Marble



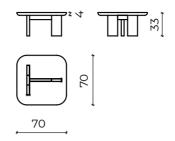
CT-19






BASE Inox

TOP Veneered MDF







LAGOM



COFFE TABLES | 449

BASE Steel frame varnished in RAL color

TOP Veneered MDF/ MDF varnished in RAL color



LANDSCAPE



450 | COFFE TABLES

COFFE TABLES | 451



ATLAS Ltd Uzice, Serbia tel: +381 (0) 31 533 555 email: atlas@atlassofas.eu

The catalogue is made in accordance with the information at the time of printing. Deviations of 3 % in product dimensions are possible. We are not responsible for any printing errors, subsequent product changes or image fidelity.

All rights reserved. ©2022 Atlas.d.o.o

www.atlassofas.eu